Quality Reporting Office Hours

Annette Antos, AQI Senior Registry Services Manager Toni Kaye, Senior Quality Program Manager

August 13, 2019



Agenda

- QRA
 - 2020 QPP Proposed Rule
- AQI
 - NACOR Participant Survey
 - NACOR Dashboard
 - Group vs Individual Reporting
 - Enhancements August 2019
 - Dashboard Demo August 20
 - Anesthesia Quality Meeting November 15


2020 QPP Proposed Rule

Maximum Payment Adjustment: 9%

Performance Threshold: 45 points Exceptional
Performance
Threshold: 80 points


Data Completeness Threshold: 70% Performance Category Weights: Quality-40% Cost-20% PI-25% IA-15%

2020 QPP Proposed Rule: Summary of Changes



- CMS has explicitly mentioned that selective submission of data (i.e. "cherry picking" or picking your "best 70%) that is unrepresentative of overall performance does not meet the standard of "true, accurate, or complete"
- In addition to existing measure removal criteria, CMS will remove measures that do not meet case minimum and reporting volumes required for benchmarking for 2 consecutive years
- New QCDR measures will be required to be fully implemented in the registry and be fully statistically tested prior to acceptance as a QCDR measure

2020 QPP Proposed Rule: Summary of Changes



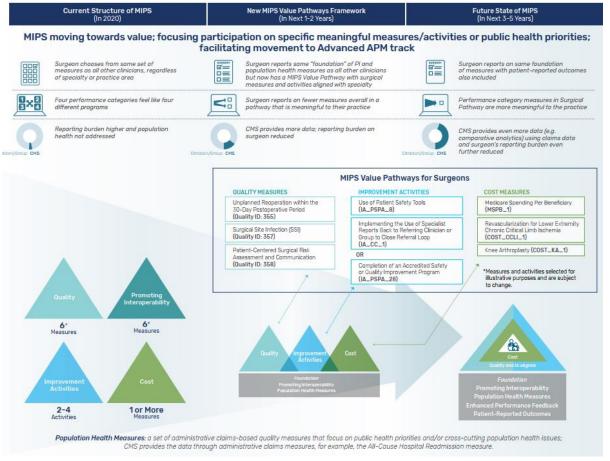
- Measures: AQI59-Multimodal Pain Management has been proposed as a MIPS measure
 - We've made significant updates to the specification as part of the MIPS process, so be sure to check the current specification for 2020
- Improvement Activities: CMS has removed 15 improvement activities, modified
 7, and added 2 new ones.
 - Most of the removed IAs have been incorporated into the modified las
- For 2020, at least 50% of MIPS eligible clinicians in a group must participate in/perform the activity for the same continuous 90 day period in order to get credit for an improvement activity
- For more information regarding the proposed rule:
 - www.qpp.cms.gov/about/resource-library under "Regulatory Resources"

2020 QPP Proposed Rule: MVPs

MIPS Value Pathways **Current Structure of MIPS** New MIPS Value Pathways Framework **Future State of MIPS** (In Next 3-5 Years) Many Choices Simplified Not Meaningfully Aligned Lower Reporting Burden Increased Voice of the Patient Higher Reporting Burden Focused Participation around Pathways that are Increased CMS Provided Data Meaningful to Clinician's Practice/Specialty or Facilitates Movement to Alternative Public Health Priority Payment Models (APMs) **Building Pathways Framework Fully Implemented Pathways** MIPS Value Pathways Continue to increase CMS provided data and Clinicians report on fewer measures and activities based feedback to reduce reporting burden on specialty and/or outcome within a MIPS Value Pathway on clinicians Moving to Value **Promoting** Interoperability 6+ Measures Measures opulation Health Measure 1 or More 2-4 Activities Measures Population Health Measures: a set of administrative claims-based quality measures that focus on public health priorities and/or cross-cutting population health issues; CMS provides the data through administrative claims measures, for example, the All-Cause Hospital Readmission measure. Goal is for clinicians to report less burdensome data as MIPS evolves and for CMS to provide more data through Clinician/Group Reported Data CMS Provided Data administrative claims and enhanced performance feedback that is meaningful to clinicians and patients.

MVP Surgery Example

MIPS Value Pathways: Surgical Example



Contact Quality and Regulatory Affairs (QRA)

Questions and comments on quality measures and regulatory information (e.g. reporting requirements, CMS regulation) should be sent to Quality and Regulatory Affairs staff.

Quality and Regulatory Affairs

(gra@asahq.org)

https://www.asahq.org/quality-and-practice-management/quality-and-regulatory-affairs

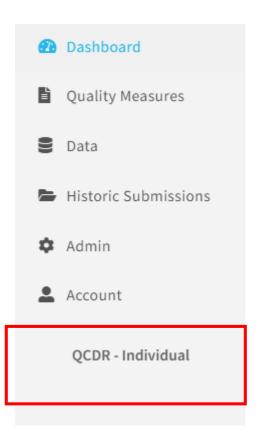
AQI: NACOR Participant Survey

- Survey sent to AQI Champions July 26, 2019
 - Questions are regarding the 2018 reporting year
 - Will remain open until August 23, 2019
 - https://www.surveymonkey.com/r/NC2NFJM




AQI: NACOR Dashboard (Group vs Individual Reporting)

New dashboard displays data at the group and individual level



The current year's reporting selection for your practice will be displayed at the bottom of the left side menu under Account.

AQI: Dashboard Enhancements




- The following enhancements will be made to the dashboard by the end of August:
 - 2018 data will be in the dashboard
 - A year selector will be added to the dashboard (2018 and 2019)
 - Ability to export three reports
 - TIN Measure Performance Detail
 - Provider Measure Performance Detail
 - Measure Case List

AQI: NACOR Dashboard Demo

- Staff from ePreop and AQI will present an overview of the new dashboard on August 20, 2019
- 2 sessions
 - 11 AM CST
 - 3:30 PM CST
- Registration is required


Anesthesia Quality Meeting Preconference

- AQI Anesthesia Quality Meeting Preconference
 - Speakers from AQI and QRA
- When Friday, November 15, 2019
- Where ASA Headquarters, Schaumburg, IL
- Cost \$200
- Registration open now!





Next Office Hours



Tuesday, September 10
11am CST

To register click <u>here</u>

If you have any topics that you would like us to cover during office hours please email askaqi@asahq.org

Slides and a recording of today's presentation will be available on the AQI website the week of August 19th